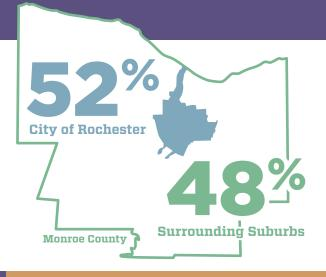
2017 Monroe County

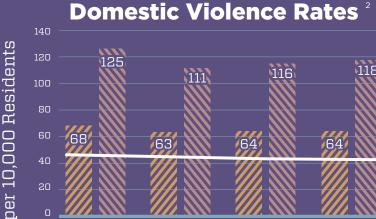
**Domestic Violence Report** 

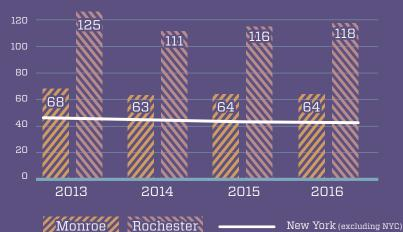
to the Community

Reports of Domestic Violence in Monroe County

Flat with prior year 4.804







Monroe County rates are

**statewide** rates

City of Rochester

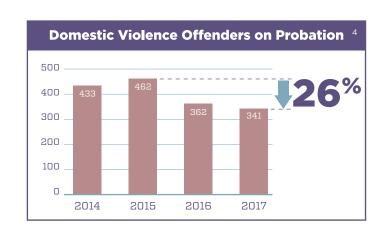
rates are

statewide rates

Since 2010, reported rates have been **declining** down from 78 in Monroe County and 4 in Rochester.

48,970

calls made to Monroe County 9-1-1 Dispatch in 2016 for domestic disputes, on par with last year







## Orders of Protection

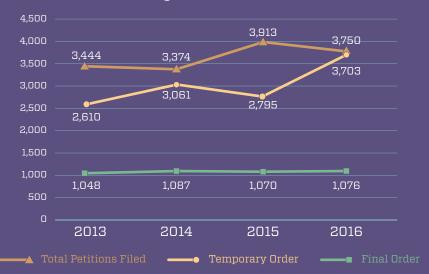
Orders of Protection were filed in 2016

above the 10-year average of 3.300

1,076 Final Orders of Protection were granted in 2016



## **Monroe County Orders of Protection**



Orders of Protection for Adults Age 62+ in 2016

**Petitions Filed** 

Final Orders Granted

## Remote Orders of Protecton

Remote orders issued under new pilot program

**Elder Abuse Prevention** Program at Lifespan served 7

Clients in 2016













- 1. ACT Rochester, NYSDCJS; Data reported by local law enforcement agencies for victims in four categories of aggravated assault, simple assault, sex offense and order of protection violation
- 3. Monroe County 9-1-1 CAD records
- 4. Monroe County Probation, Annual Point in Time Count January 1st
- 5. UCMS Order of Protection Report for Monroe County
- 6 Willow Center Annual Report
- 7. Lifespan of Greater Rochester, Monroe County clients only



